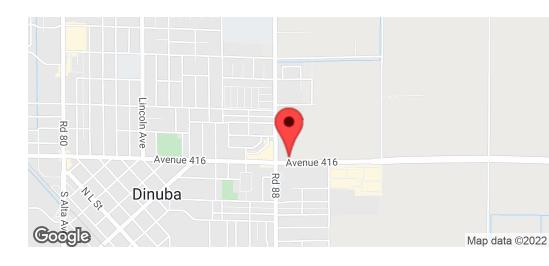
Executive Summary





SALE PRICE

\$2,007,000

27.0 Acres

OFFERING SUMMARY

Available SF:

Lot Size:

Price / SF: \$1.71

PROPERTY OVERVIEW

Approx 27 Ac of Residential and Commercial property on E. EL Monte Way and Crawford. Commercial portion is flexible depending on need, can be none or up to 12 acres. Residential portion can be up to 26+ ac. Priced as a bulk sale, though Sellers will consider splitting it. Great site with both residential and commercial uses adjacent to it. City is flexible on the Commercial vs Residential use at this location.

PROPERTY HIGHLIGHTS

- Commercial and/or Residential use
- Great location for Commercial Development
- Great Opportunity for Residential Development

MARTY ZEEB SIOR +15596252128 x11 zeeb@aol.com

CalDRE #00847045



Additional Photos



MARTY ZEEB SIOR +15596252128 x11 zeeb@aol.com CalDRE #00847045



Location Map Edward PI E Millard Way E Millard Way N Roberts Pl 8 E Bolinger Way E Akers Way E El Monte Way Avenue 416 S California St 忍 88 E Elizabeth Way S Gloria Ave E Franzen Way Map data ©2022

MARTY ZEEB SIOR +15596252128 x11 zeeb@aol.com

CalDRE #00847045

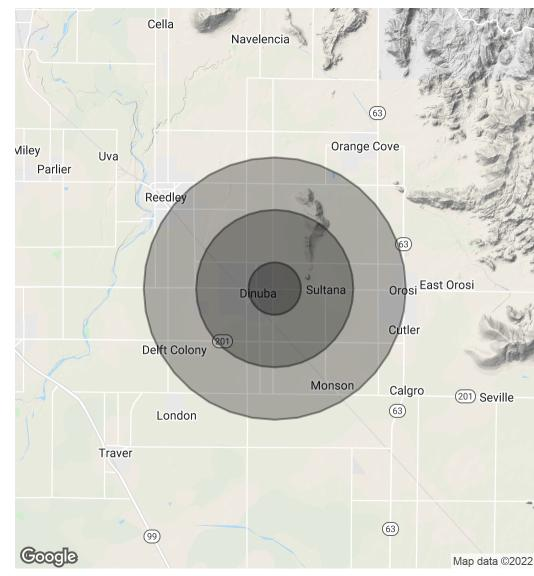


Demographics Map & Report

POPULATION	1 MILE	3 MILES	5 MILES
Total Population	10,721	27,998	39,428
Average age	27.3	27.5	27.8
Average age (Male)	27.1	27.2	27.4
Average age (Female)	27.7	27.8	28.2

HOUSEHOLDS & INCOME	1 MILE	3 MILES	5 MILES
Total households	2,865	7,229	10,106
# of persons per HH	3.7	3.9	3.9
Average HH income	\$47,982	\$51,300	\$52,986
Average house value	\$195,593	\$215,433	\$251,550

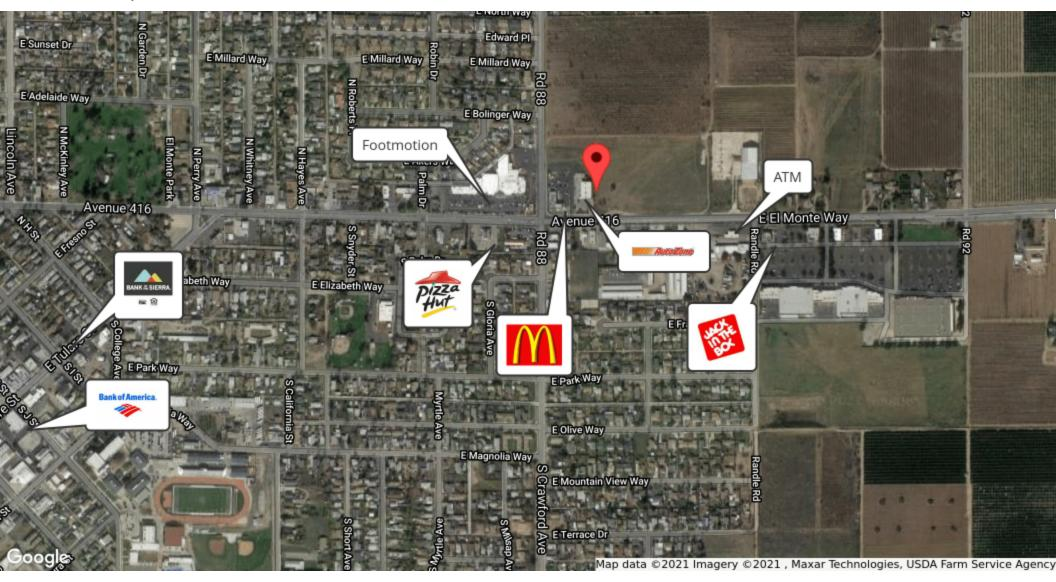
^{*} Demographic data derived from 2010 US Census



MARTY ZEEB SIOR +15596252128 x11 zeeb@aol.com CalDRE #00847045



Retailer Map

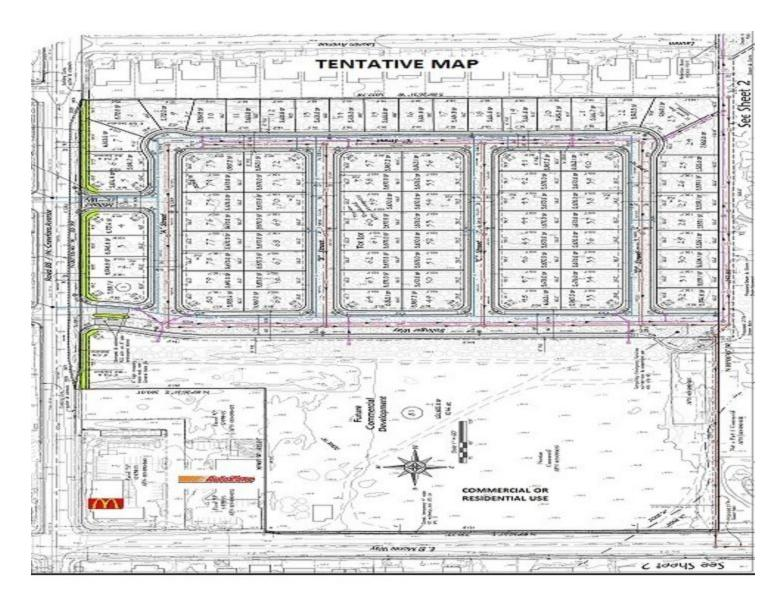


MARTY ZEEB SIOR +15596252128 x11

zeeb@aol.com CalDRE #00847045



Site Plan



MARTY ZEEB SIOR +15596252128 x11 zeeb@aol.com CalDRE #00847045

